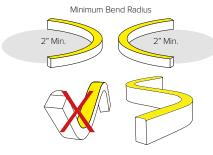


a brand of TARGETTI

KEY FEATURES

- Energy efficient LED flexible light strip for continuous consistant monochromatic color in linear applications.
- · Extremely flexible and adjustable lengths for varied architectural applications.
- Available as side-bend quadrate profile for curved applications.
- · Manufactured to specified lengths with factory attached end preps and various connector options for project requirements and efficient power configurations.
- up to 30' per run (2.8W/ft) • Max continuous length: up to 20' per run (4.2W/ft)





DIMENSIONAL DRAWINGS





FIXTU	RE DAT	Ά		LED I	DATA				
Model	Efficacy* Lm/Wt	Lm/Ft	Wt/Ft	Model	Wt/LED	Lifespan at 90% drive			
270.01/	25	107	4.2	2.8W/ft	0.08W	50,000hrs			
2700K	27	76	2.8	4.2W/ft	0.13W	50,000hrs			
3000K	27	113	4.2		operating at 90% of				
3000K	29	81	2.8) manufacturers maximu rent rating.				
3500K	27	113	4.2		5				
2000	29	81	2.8						
4000K	25	107	4.2						
4000K	30	84	2.8						
* Meets 7	itle 24 High	n efficac	y rating.						

DURAFLEX ARCH SIDE Flex IP65 OUTDOOR



QUICK SHIP



DETAILS

Spacing	0.33" OC LED Spacing
LEDs	36 LEDs per foot
Wattage	2.8W/ft / 4.2W/ft
Color Temp	2700K / 3000K / 3500K / 4000K / Red 630nm / Green 530nm / Blue 470nm / Yellow 590nm / Orange 605nm
End Preps	Factory attached end preps available (See Page 2).
Field Cuts	See page 2 for manufacturer cut zones.
Mounting	Mounting clip or aluminum mounting channel options.
Lens Options	Extruded Silicone with Milky White diffusion lens with 113° visibility.
Installation	Factory manufactured lengths with 12" IP65 connection lead with 12" power feed. To be completed with clip or channel mountings. Ordering lengths increments by 1.97". Minimum bend diameter 2in.
Power Supply	Listed Class 2 output, 24V DC power supply required
Certifications	cULus Class 2 Listed Tested in accordance with LM-79-08 Energy efficient for California installations.
Compliance	ROHS compliant
	MRI Safe, driver to be mounted outside of MRI room. To be use with plastic or aluminum profiles only. To be installed with adhesive or MRI safe hardware only, no factory provided mounting hardware to be used.
Warranty	5 year warranty

Translucent Silicone Leads and End Caps

······································	,										
PRODUCT CODE	PROFILE	WATTAGE	IP RATING	COLOR TEMP	VOLTAGE	+	END PREP	+	MOUNTING	+	POWER SUPPLY
DFA — DuraFlex Arch [®]	SB — SIDE Flex	42 – 4.2W/ft (White ONLY) 28 – 2.8W/ft (White or Color)	O — Outdoor IP65	30 - 3000K 35 - 3500K 40 - 4000K RD - Red 630nm GR - Green 530nm	24 – 24 VDC						
CONSULT FOR THE PASE OF THE PA	2 weeks from processed PO (date.		BL — Blue 470nm YL — Yellow 590nm OR — Orange 605nm 2200K and 2400K ave		ques	st.				

_	RGB/W Saturated Color	Catalog Number DFA SB 04 O RGB 24
sixteen5hundred		
-	Submitted By	Notes
	16500, INC	

В



DURAFLEX ARCH SIDE Flex IP65 OUTDOOR

a brand of TARGETTI

REQUIRED END PREPS





0.56*

0.8"

1.3'

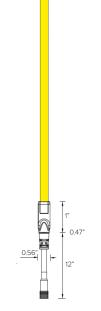


0.8"

1.3"

0.56

Туре



0.8"

KT10UVL1

SIDE Flex straight end feed. Factory attached translucent silicone lead with two piece 12" wire, with IP65 quick disconnect at one end of product and dead end cap at other end. Lead wire/dead end allows for connection to power at lead end and field trim of DuraFlex product at the other end. Completed with translucent silicone factory attached end cap.

KT10UVL2

SIDE Flex side feed. Factory attached translucent silicone lead with two piece 12" wire, with IP65 quick disconnect at one end of product and dead end cap at other end. Lead wire/dead end allows for connection to power at lead end and field trim of DuraFlex product at the other end. Completed with translucent silicone factory attached end cap.

0.6" 0.56

KT10UVL3

SIDE Flex bottom feed. Factory attached translucent silicone lead with two piece 12" wire, with IP65 quick disconnect at one end of product and dead end cap at other end. Lead wire/dead end allows for connection to power at lead end and field trim of DuraFlex product at the other end. Completed with translucent silicone factory attached end cap.

c



Catalog Number DFA SB 04 O RGB 24

Notes

a brand of TARGETTI

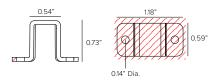
MOUNTING ACCESSORIES



KT10UVS1

KT10UVS1

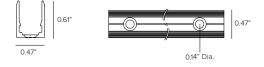
SIDE Flex Transparent clips kit. Includes 5 clips and 10 screws.





KT10UVP1

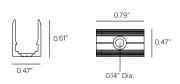
SIDE Flex 1 pcs of aluminum channel length 38in and 2 screws (termination end prep rest outside of the channel).





KT10UVC1

KT10UVC1 SIDE Flex Bottom fixing clips. Includes 5 clips and 5 screws.

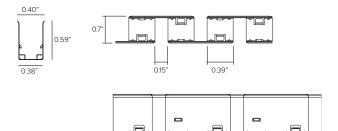




KTUVFP2

KTUVFP2

SIDE Flexible stamped stainless steel profile secured with screws, 1ea provided per foot. Available in 1ft lengths.



DURAFLEX ARCH SIDE Flex IP65 OUTDOOR

Туре

a brand of TARGETTI

DURAFLEX ARCH SIDE Flex IP65 OUTDOOR

Туре

Power Supply (REQUIRED)	Туре	Wattage	Input/Output Voltage	Dimmable	IP Rating	Output	Dimensions
DMLE301242UD	EMCOD MLE-UD ELECTRONIC DRIVER WITH WIRING COMPARTMENT.	30W	120-277V / 24V	FWD / REV PHASE / TRIAC / 0-10V / PWM	NEMA3R ENCLOSURE	UL CLASS 2	4.47" X 6.79" X 1.38"
DMLE601242UD	EMCOD MLE-UD ELECTRONIC DRIVER WITH WIRING COMPARTMENT.	60W	120-277V / 24V	FWD / REV PHASE / TRIAC / 0-10V / PWM	NEMA3R ENCLOSURE	UL CLASS 2	4.47" X 6.79" X 1.38"
DMLE961242UD	EMCOD MLE-UD ELECTRONIC DRIVER WITH WIRING COMPARTMENT.	96W	120-277V / 24V	FWD / REV PHASE / TRIAC / 0-10V / PWM	NEMA3R ENCLOSURE	UL CLASS 2	5.16" X 7.73" X 1.54"
DMLE1922242UD	EMCOD MLE-UD ELECTRONIC DRIVER WITH WIRING COMPARTMENT.	2X96W	120-277V / 24V	FWD / REV PHASE / TRIAC / 0-10V / PWM	NEMA3R ENCLOSURE	UL CLASS 2	5.04" X 10.94" X 1.81"
DMLE2882242UD	EMCOD MLE-UD ELECTRONIC DRIVER WITH WIRING COMPARTMENT.	3X96W	120-277V / 24V	FWD / REV PHASE / TRIAC / 0-10V / PWM	NEMA3R ENCLOSURE	UL CLASS 2	5.04" X 10.94" X 1.81"
DELV30124DJBX	MAGNITUDE SOLIDRIVE ELECTRONIC DRIVER WITH BUILT-IN JUNCTION BOX.	30W	120-277V / 24V	0-10V 1%	IP66	UL CLASS 2	12.1" X 2.36" X 1.4"
DELV30124D	MAGNITUDE SOLIDRIVE ELECTRONIC STANDALONE DRIVER. UL LISTED ENCLOSURE PROVIDED BY OTHERS.	30W	120-277V / 24V	0-10∨ 1%	IP66	UR CLASS 2	7.5" X 2.36" X 1.4"
DELV60124DJBX	MAGNITUDE SOLIDRIVE ELECTRONIC DRIVER WITH BUILT-IN JUNCTION BOX.	60W	120-277V / 24V	0-10V 1%	IP66	UL CLASS 2	12.1" X 2.36" X 1.4"
DELV60124D	MAGNITUDE SOLIDRIVE ELECTRONIC STANDALONE DRIVER. UL LISTED ENCLOSURE PROVIDED BY OTHERS.	60W	120-277V / 24V	0-10∨ 1%	IP66	UR CLASS 2	7.5" X 2.36" X 1.4"
DELV96124DJBX	MAGNITUDE SOLIDRIVE ELECTRONIC DRIVER WITH BUILT-IN JUNCTION BOX.	96W	120-277V / 24V	0-10V DIMMING 1%	IP66	UL CLASS 2	12.1" X 2.36" X 1.4"
DELV96124D	MAGNITUDE SOLIDRIVE ELECTRONIC STANDALONE DRIVER. UL LISTED ENCLOSURE PROVIDED BY OTHERS.	96W	120-277V / 24V	0-10V DIMMING 1%	IP66	UR CLASS 2	7.5" X 2.36" X 1.4"
DELX601241CPWM	ELECTRONIC PWM DRIVER	60W	120-277V / 24V	0-10V/PWM 10%	IP67 DRIVER IN NEMA3R ENCLOSURE	UL CLASS 2	10" × 10" × 4" 1
DEL60PWM	ELECTRONIC PWM DRIVER STANDALONE, UL LISTED ENCLOSURE PROVIDED BY OTHERS	60W	120-277V / 24V	0-10V/PWM 10%	IP67	UR CLASS 2	5.9" X 2.09" X 1.38"
DELX901241CPWM	ELECTRONIC PWM DRIVER	90W	120-277V / 24V	0-10V/PWM 10%	IP67 DRIVER IN NEMA3R ENCLOSURE	UL CLASS 2	10" × 10" × 4" ¹
DEL90PWM	ELECTRONIC PWM DRIVER STANDALONE, UL LISTED ENCLOSURE PROVIDED BY OTHERS	90W	120-277V / 24V	0-10V/PWM 10%	IP67	UR CLASS 2	6.73" X 2.48" X 1.48"
DELX1802242CPWM	ELECTRONIC PWM DRIVER	2X90W	120-277V / 24V	0-10V/PWM 10%	IP67 DRIVER IN NEMA3R ENCLOSURE	UL CLASS 2	12" x 12" x 4" ¹
DELX2703243CPWM	ELECTRONIC PWM DRIVER	3X90W	120-277V / 24V	0-10V/PWM 10%	IP67 DRIVER IN NEMA3R ENCLOSURE	UL CLASS 2	12" × 12" × 4" ¹

¹ Dimensions include enclosure with mounting bracket.

* Constant onlade enclose with mounting blacket.
* Constant onlade enclose with mounting blacket.
* Constant onlade enclose enc



a brand of TARGETTI

DURAFLEX ARCH SIDE Flex IP65 OUTDOOR

Power Supply (REQUIRED)	Туре	Wattage	Input/Output Voltage	Dimmable	IP Rating	Output	Dimensions
DMLV40124D	MAGNETIC LOW VOLTAGE TRANSFORMER	40W	120V / 24V	MLV DIMMING < 1%	NEMA3R ENCLOSURE	UL CLASS 2	8.13" x 3.93" x 1.59" ¹
DMLV60124D	MAGNETIC LOW VOLTAGE TRANSFORMER	60W	120V / 24V	MLV DIMMING < 1%	NEMA3R ENCLOSURE	UL CLASS 2	8.13" x 3.93" x 1.59" ¹
DMLV96124D	MAGNETIC LOW VOLTAGE TRANSFORMER	96W	120V / 24V	MLV DIMMING <1%	NEMA3R ENCLOSURE	UL CLASS 2	8.13" x 3.93" x 1.59" ¹
PS060	LUTRON HI-LUME PREMIER 0.1% CONSTANT VOLTAGE DRIVER WITH UL LISTED ENCLOSURE	96W	UNIVERSAL 120-277 VAC	HI-LUM DIMMABLE 0.1%	IP20/NOM CERTIFIED	UL CLASS 2	10.5" x 5.5" x 2" ¹

¹ Dimensions include enclosure with mounting bracket.

* Constant on loade enclose enclose with mounting blacket.
* Constant onlade enclose enclose

MAXIMUM INTERCONNECTED TAPE LENGTH PER DRIVER

aθ		Driver Wattage									
Fixture Nattage		40W	60W	96W	90W	2X90W	3X90W	100W	2X100		
Fixt Wat	2.8W/ft	11FT	17FT	27FT	25FT	(2) 25FT	(3) 25FT	28FT	(2) 28FT		
-	4.2W/ft	7FT	11FT	18FT	17FT	(2) 17FT	(3) 17FT	19FT	(2) 19FT		



DURAFLEX ARCH SIDE Flex IP65 OUTDOOR

a brand of TARGETTI

Photometry

DURAFLEX AR	CH SIDE FLE	Polar Graph			
Fixture Power	2.8W	2.8W	2.8W	2.8W	Gamma Angles 180° 120°
Fixture Output	76Lm	81Lm	81Lm	84Lm	105. 82 103.
Kelvin Temp	2700K	3000K	3500K	4000K	80. 80.
IMax	340cd/klm	340cd/klm	340cd/klm	340cd/klm	75
Efficacy	27 Lm/W	29 Lm/W	29 Lm/W	30 Lm/W	

DURAFLEX AR	CH SIDE FLE	Polar Graph			
Fixture Power	4.2W	4.2W	4.2W	4.2W	Gamma Angles 100° 120°
Fixture Output	107Lm	113Lm	113Lm	107Lm	105' 80' 103'
Kelvin Temp	2700K	3000K	3500K	4000K	80' 80'
IMax	340cd/klm	340cd/klm	340cd/klm	340cd/klm	15 15 15
Efficacy	25 Lm/W	27 Lm/W	27 Lm/W	25 Lm/W	