

Project 21-12877-3 Date 6/25/2021 RGB/W | Saturated Color

Submitted By 16500, INC Catalog Number LQ423 L4RGBW 277 DGT K3

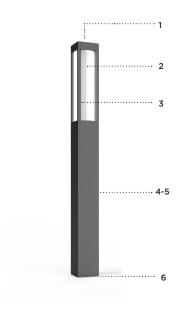
Туре



LQ413/LQ423 SERIES Lumiquad - LED


4" BOLLARD





- 1- Heavy cast aluminum top cover.
- 2- Ø 4" (102) High impact white translucent acrylic diffuser UV stabilized. Available acrylic heights include 12" (305) and 24" (610).
- 3- 4x extruded aluminum struts.
- 4- Cast aluminum driver housing
- 5- Ø 4" (102) extruded aluminum square body.
- 6- Cast aluminum mounting base.





MATERIALS

Lumiquad bollard is made of corrosion resistant 356 aluminum alloy with a copper (CU) content of less than 0.1%. LED is contained in a white UV stabilized high impact acrylic sealed cylinder.

The assembly is designed to provide a uniform column illumination.

ELECTRICAL

DRIVER

Standard driver is 0-10V dimming-ready (dims to 10%) with: 120-277 multi-volt compatibility (50-60Hz), operating temperatures of -40°C/-40°F to 55°C/131°F, output over voltage protection, output over current protection, output short circuit protection with auto-recovery.

LED 2700K/3000K/3500K/4000K CCT with 80 CRI. Optional RGBW.

50,000hrs $L_{85}B_{50}$ (based on IESNA TM-21 Test Method and LM-80 data).

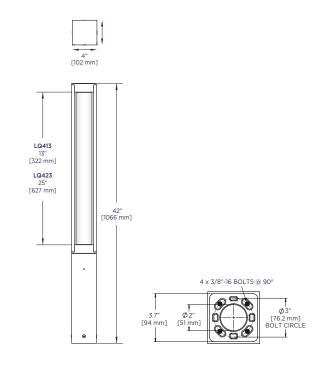
FINISH

Five-stage preparation process includes preheating of cast aluminum parts for air extraction. Polyester powder coating is applied through an electrostatic process, and oven cured for long term finish.

Tested to UL1598 and CSA 22.2 #250. ETL listed wet location. Photometric testing performed by an independent laboratory in accordance with IES LM-79-08 standards at 25°C. Lumen depreciation in accordance with IESNA LM80 standards. CE certification on request. Rated IP65.

MOUNTING

Mounts with a set of 4 x 3/8"-16 x 3 3/4" lg galvanized anchor bolts.





Project 21-12877-3 Date 6/25/2021

RGB/W | Saturated Color

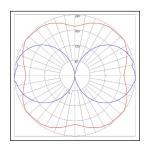
Submitted By 16500, INC Catalog Number LQ423 L4RGBW 277 DGT K3

Notes

LQ413/LQ423 SERIES Lumiquad - LED

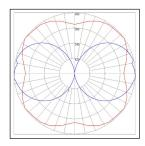
Туре

TYPICAL PHOTOMETRY SUMMARY



Descriptive Information

LQ413-L4L20 Total Lms: 2099 Lumens Total Input Watts: 20 W Efficacy: 105 Lumens/Watt BUG: B1-U4-G2 CCT/CRI: 4000K/80 Maximum Candela: 239 @ 37.5ºH/85ºV



Descriptive Information

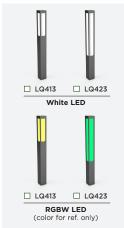
LQ423-L4L40 Total Lms: 4198 Lumens Total Input Watts: 40 W Efficacy: 105 Lumens/Watt BUG: B1-U5-G3 CCT/CRI: 4000K/80

Maximum Candela: 477 @ 37.5°H/85°V

Please visit our web site www.luminis.com for complete I.E.S. formatted download data

LUMINAIRE SELECTION

MODEL#



LED LIGHT SELECTION (4000K/80CRI)

	SUFFIX	DELIVERED LUMENS	INPUT WATTS	LM / FT
LQ413	☐ L4L6	857	8	857
	☐ L4L9	1064	10	1064
	☐ L4L14	1478	15	1478
	☐ L4L20	2099	20	2099
LQ423	☐ L4L12	1271	11	636
	☐ L4L18	1921	17	961
	☐ L4L28	2956	27	1478
	☐ L4L40	4198	40	2099

RGBW SELECTION (CONTROLLED WITH DMX/RDM) 5	-

to page 3. White CCT is 4000K & 80CRI.

	SUFFIX	DELIVERED LUMENS	INPUT WATTS	LM / FT
LQ413	□ L4RGBW	1322	21	1322
LQ423	□ L4RGBW	2110	30	1055
Note: Values are for total delivered lumens. For individual maximum output values, refer				

VOLTAGE 1 FINISH

□ 120V □ 277V	☐ WHT Snow w ☐ BKT Jet blace	
	□ BZT Bronze	
Optional	☐ MST Matte s	ilver
□ 347V	☐ GRT Titaniur	n gray
□ 480V	☐ DGT Gun me	etal
	☐ CHT Champ	agne

OPTIONAL COLORS

STANDARD COLORS

□ CS	Custom co	ı
□ RA	L RAL# color	r

(Refer to color chart)

OPTIONS

ELECTRICAL

□ FS

 \square SP Surge protector 10KV

□ PH Photocell

☐ **REML2-50** Remote mount battery backup (7W / 90 min.)

Remote mount to 50ft. 12" square enclosure with access cover. 3

ACCESSORIES

□ GFI Ground fault circuit interruption flush receptacle (LQ413 only)²

□ CGF Ground fault circuit interruption with clear in-use cover

(LQ413 only)²

☐ BLC Blockout shield (specify which side) □ DECO1 Decorative shroud

☐ DECO2

LIGHT

Alternate CCT °K LED (LCF: Lumen conversion factor)

□ K27 2700K CCT 80 CRI (LCF: 0.91)

□ K3 3000K CCT 80 CRI (LCF: 0.94)

□ K35 3500K CCT 80 CRI (LCF: 0.98)

4000K CCT 80 CRI (LCF: 1.00) □ K4

NOTE: Other CCT & higher CRI available, please consult factory.

NOTES

- 1- If no voltage is specified, luminaires are factory prewired by default for 120V. For other voltages, please specify with catalog number, or consult factory.

 2- GFI and CGF options are installed 18" above grade unless otherwise specified. CGF cover protrudes by 3.62" (92). 120V required for GFI or CGF.
- 3- REML2-50 not compatible with PH.
- 4- OAH increases by 1" for RGBW models. See page 3 for details.
- 5- RGBW not available with 347V, 480V, PH, REML2-50.



Project 21-12877-3 Date 6/25/2021 RGB/W | Saturated Color

Submitted By 16500, INC Catalog Number LQ423 L4RGBW 277 DGT K3

Notes

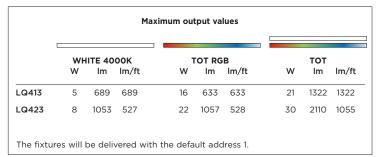
Type

LQ413/LQ423 SERIES Lumiquad - LED

RGBW DETAILS

RGBW DMX

Total delivered lumens 5

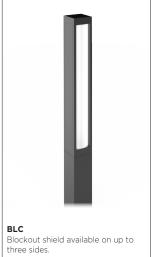



RGBW - DMX / RDM 4 channels


Users can generate any color by mixing the intensity of four independent red, green, blue and white channels.



ACCESSORIES







RGBW DIMENSIONS

