

Project 21-12877-3 Date 6/25/2021 RGB/W | Saturated Color

Submitted By 16500, INC

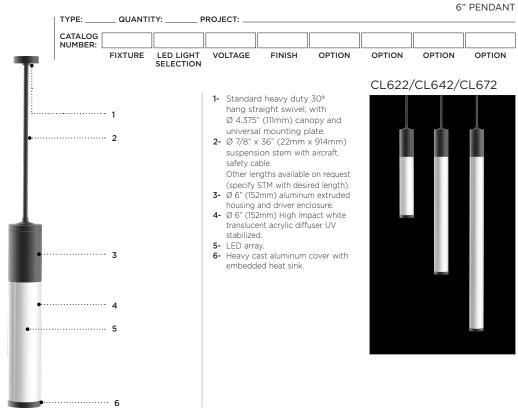
Catalog Number CL622 L4RGBW 120 MST SPG FT6 K3 R55

Туре



CL622/CL642/CL672 SERIES

LumiSTIK - LED



MATERIALS

LumiSTIK pendant is made of corrosion resistant 356 aluminum alloy with a copper (CU) content of less than 0.1%.

LED boards are contained in a white UV stabilized high impact acrylic sealed cylinder. The assembly is designed to provide a uniform column illumination. LumiSTIK pendant is available with three standard acrylic lengths. Other lengths are available on request.

ELECTRICAL

DRIVER

Standard driver is 0-10V dimming-ready (dims to 10%) with: 120-277 multi-volt compatibility (50-60Hz), operating temperatures of -40°C to +55°C/-40°F to +131°F, output over voltage protection, output over current protection, output short circuit protection with auto-recovery. Driver for RGBW is DMX512 / RDM compatible.

2700K/3000K/3500K/4000K CCT with 80 CRI. Optional RGBW. LED

LIFE

50,000hrs $L_{85}B_{50}$ (based on IESNA TM-21 Test Method and LM-80 data).

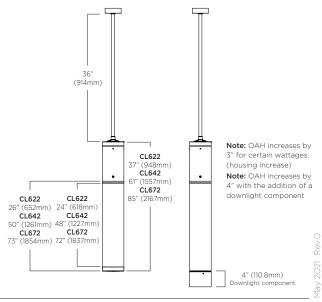
Five-stage preparation process includes preheating of cast aluminum parts for air extraction. Polyester powder coating is applied through an electrostatic process, and oven cured for long term finish.

CERTIFICATION

Tested to UL1598 and CSA 22.2 #250.ETL listed wet location. Photometric testing performed by an independent laboratory in accordance with IES LM-79-08 standards at 25° C. Lumen depreciation in accordance with IESNA LM80 standards.

MOUNTING

Weight: CL622: 15.4 lbs (7 kg), CL642: 19 lbs (8.6 kg), CL672: 22.7 lbs (10.3 kg) Mounts on a standard 4" (102mm) octagonal electrical box with 3 1/2" (89mm) C/C mounting holes. Fixture must be installed on a finished ceiling for exterior applications and/or when exposed to inclement weather



LUMINIS | Toll free: 866.586.4647 Fax: 514.683.8872 Email: info@luminis.com 260 Labrosse, Pointe-Claire (QC) Canada H9R 5L5

LUMINIS.COM



Project 21-12877-3 Date 6/25/2021 RGB/W | Saturated Color

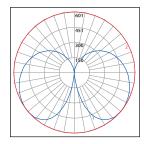
Submitted By 16500, INC

Catalog Number CL622 L4RGBW 120 MST SPG FT6 K3 R55

2 LED LIGHT SELECTION WHITE LED (4000K/ 80CRI)

CL622/CL642/CL672 SERIES LumiSTIK - LED

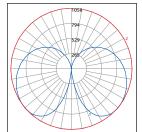
TYPICAL PHOTOMETRY SUMMARY



Descriptive Information

CL622-L4L50 Total Lms: 5695 Lumens Total Input Watts: 58.8 W Efficacy: 97 Lumens/Watt CCT/CRI: 4000K/80

Maximum Candela: 600 @ 42.5°H/29°V



Descriptive Information


CL642-L8L100 Total Lms: 10,029 Lumens Total Input Watts: 100.9 W Efficacy: 99 Lumens/Watt

3VOLTAGE 1 4 FINISH

CCT/CRI: 4000K/80

Maximum Candela: 1058 @ 42.5°H/29°V

Туре



Descriptive Information

CL672-L12L120


Total Lms: 12,329 Lumens Total Input Watts: 121.2 W Efficacy: 101 Lumens/Watt CCT/CRI: 4000K/80

Maximum Candela: 1301 @ 42.5°H/29°V

Please visit our web site www.luminis.com for complete I.E.S. formatted download data.

LUMINAIRE SELECTION

MODEL#



WHITE L	ED (4000K/ 80		INDUT			STANDARD COLORS
	SUFFIX	DELIVERED LUMENS	INPUT WATTS	LM / FT	□ 120V	☐ WHT Snow white
CL622	☐ L4L10 ☐ L4L20 ☐ L4L30 ☐ L4L40 ☐ L4L50 ⁵	1210 2041 3170 4270 5695	11 18 30 42 59	605 1020 1585 2135 2847	☐ 277V Optional ☐ 347V ☐ 480V	□ BKT Jet black □ BZT Bronze □ MST Matte silver □ GRT Titanium gray □ DGT Gun metal □ CHT Champagne
CL642	☐ L8L20 ☐ L8L40 ☐ L8L60 ☐ L8L80 ⁵	2217 4035 5757 8352	20 37 54 82	554 1008 1439 2088		☐ SGT Steel gray ☐ BGT English cream (Refer to color chart)
	□ L8L100 ⁵	10029	101	2507		OPTIONAL COLORS
CL672	☐ L12L30 ☐ L12L60 ☐ L12L90 ⁵	3224 6053 8597	29 55 81	537 1008 1432		☐ CS Custom color ☐ RAL RAL# color
	☐ L12L12O ⁵	12329	121	2054		☐ MG Marine Grade ⁶ (Ensure to also select the standard color)
				, la		
RGBW	SELECTION (C	ONTROLLED \				
	SUFFIX	DELIVERED LUMENS	INPUT WATTS	LM / FT		
CL622	☐ L4RGBW	2046	35	1023		
CL642	□ L8RGBW	4158	71	1039		
CL672	☐ L12RGBW	6272	108	1045		
n	alues are for to naximum output 000K & 80CRI.	values, refer t				





Project 21-12877-3 Date 6/25/2021 RGB/W | Saturated Color

Catalog Number

CL622 L4RGBW 120 MST SPG FT6 K3 R55

Туре

CL622/CL642/CL672 SERIES LumiSTIK - LED

OPTIONS

ELECTRICAL		CCT & CRI						
☐ FS ☐ SP ☐ REML2-50 ☐ EMLC4	Fuse Surge protector 10KV Remote mount battery backup for LED, 90 min., 7W Remote mount to 50ft - 12" Square enclosure with access cover. 2 Integral battery backup for LED, 90 min. 10W integral to luminaire. Available for models up to 80W only.	Alternate CC ☐ K27 ☐ K3 ☐ K35 ☐ K4	2T °K LED (LCF: Lumen conversion 2700K CCT 80 CRI (LCF: 0.91) 3000K CCT 80 CRI (LCF: 0.94) 3500K CCT 80 CRI (LCF: 0.98) 4000K CCT 80 CRI (LCF: 1.00)	factor) NOTE: Other CCT & higher CRI available, please consult factory.				
MOUNTING	DOWNLIGHT COMPONENT & REFLECTOR 4							
☐ CAT3☐ STM☐ SPG☐ DSPG☐ SSC	Catenary suspension attachment with 12° adjustment mechanism 30° hang straight 36" stem. Please add length with option suffix. Stem is field cuttable. For 45° hang straight please consult factory. Max 36" for RGBW. Longer silver braided power cord. Please add length with option suffix. Dual SPG for RGBW. For indoor only. 36" silver braided power cord and gray DMX485 cable. (Other lenghts available, please specify). For indoor only. 12 Stabilizer cables. Available with STM option only.	□ DL1L15NR □ DL1L20 □ DL1L40 □ R15 □ R30 □ R55	24W downlight component with narrow beam, 9° optics (1401lms) 20W downlight component (2155 Lms) 44W downlight component (4211 Lms) Narrow optics 15° Flood optics 30° (standard) Wide flood optics 52°					
CONTROL								
□ FT6	Flat translucent bottom ³ . For indoor use only.	□ NLTAIR2	nLight AIR Control gen2 embedde antenna. ^{7, 8, 9, 10}	d in canopy, with black				

NOTES

- 1- If no voltage is specified, luminaires are factory prewired by default for 120V. For other voltages, please specify with catalog number, or consult factory.
- The remote enclosure must be interior. When DL (downlight component) is selected, battery powers the DL module unless otherwise specified.
- FT6 option can not be ordered in conjuction with any downlight component.
- 4- Must select downlight component and reflector (otherwise 30° reflector optics will be offered by default). Downlight CCT will match CCT selected for fixture. OAH of fixture will increase by 4" with the addition of a downlight component for all models (see image on page 1). 0-10V dimming only.
- 5- For certain wattages, an additional 3" will be applied to the housing.
- 6- Marine grade paint for harsh, coastal environment and exposure to salt water. Additional delay required please contact factory for info.
- 7- 120/277V only.
- 8- Installed in Ø11" or Ø15" canopy with STM/SPG. Refer to the mounting images for more details.
- 9- Not compatible with REML2-50, EMLC4, CAT3, DL.
- 10- White sensor available upon request.
- 11- OAH increases by 1" to 4" for RGBW models. See page 6 for details.
- 12- For STM option, max stem length is 36". For suspension cable option, RGBW uses DSPG only.
- 13- RGBW not compatible with 347V, 480V, REML2-50, EMLC4, DL, NLTAIR2

RGBW DETAILS

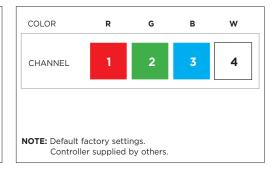
RGBW DMX

Total delivered lumens 12, 13

Maximum output values TOT RGB WHITE 4000K тот lm lm/ft lm lm/ft W lm lm/ft CL622 9 521 26 1005 502 2046 1023 1041 35 CL642 19 2123 531 2035 508 4158 1039 CL672 28 3205 534 79 3067 511 108 6272 1045 The fixtures will be delivered with the default address 1.

RGBW - DMX / RDM 4 channels

Users can generate any color by mixing the intensity of four independent red, green, blue and white channels.





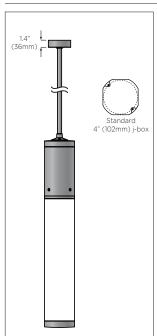
16500, INC

Catalog Number

Туре

CL622/CL642/CL672 SERIES LumiSTIK - LED

MOUNTING

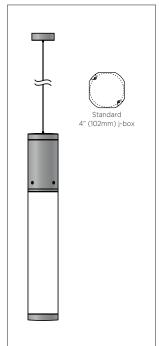


STEM (STM)

Heavy duty 30º hang straight swivel, with Ø 4.5" (114mm) canopy and universal mounting plate.

Ø 7/8" x 36" (22mm x 914mm) suspension stem with aircraft safety cable.

Other lengths on request (specify STM with desired length).

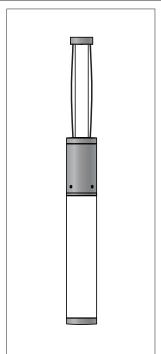


AIRCRAFT CABLE (SPG)

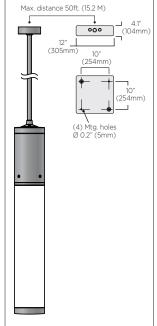
36" adjustable aircraft cable with silver braided power cable.

Other lengths on request (specify SPG with desired length).

Note: Spg option for indoor only.



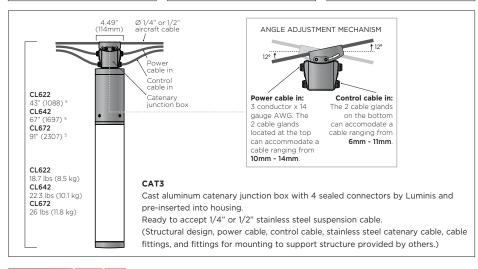
4/8 X 36" lg. silver braided power cable c/w 36" lg. gray DMX RS-485 cable. On site adjustable aircraft safety cable. Please add desired length with suffix.

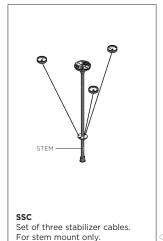


REMOTE EMERGENCY (REML2-50)

7W Remote mount 120/277V emergency battery pack. Test switch provided within enclosure with 5" (127mm) leads.

Applicable for both STM and SPG





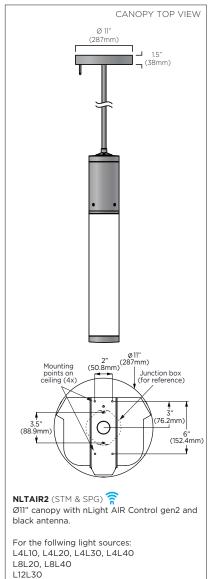


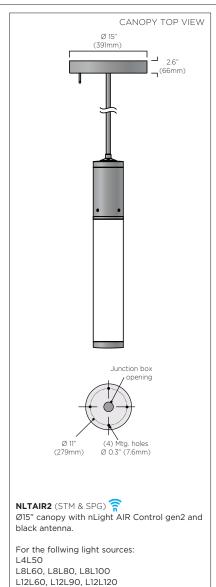
Catalog Number CL622 L4RGBW 120 MST SPG FT6 K3 R55

Туре


CL622/CL642/CL672 SERIES LumiSTIK - LED

MOUNTING









Туре

CL622/CL642/CL672 SERIES LumiSTIK - LED

RGBW DIMENSIONS

