

PECIFIER	
PROJECT	
DATE	
















TECHNICAL INFORMATION

NOTE: All data has +/- 5% tolerance.

WATTAGE	4.4W per foot				
IP RATING	IP68 - wet locations. Protected against temporary submersion, limited protection against harsh environments.				
OUTPUT	RGB 107 lm/ft Red (620-625nm) 22 lm/ft Green (520-525nm) 82 lm/ft Blue (465-470nm) 16 lm/ft				
INPUT VOLTAGE	24VDC				
OPERATING TEMP.	-13 ° to 140 ° F				
CUT LENGTH	Every 3.9", or every 6 LEDs				
MAXIMUM RUN	32 feet				
DIMENSIONS	0.67" W x 0.35" H (17mm x 9mm)				
ADHESIVE BACKING	Yes - VHB				
LIFESPAN	50,000 hrs				
WARRANTY	3 year limited				
POWER SUPPLY	Compatible with all non-dimmable 24VDC power supplies see power supply section of website				

CONNECTOR OPTIONS (SOLD SEPARATELY)

Not compatible with connectors – must be fabricated to specification by factory. Use Layout Guide on page 3 to specify factory-assembled connections.

MOUNTING OPTIONS (SOLD SEPARATELY)







TAPE MOUNTING CLIP (sold in packs of 10)

LLI-TAPE-CLIPS-WET-10MM

PART NUMBER BUILDER / ORDERING GUIDE

Example part number: LLI-LCC4.4W-68-RGB-24V-96in

If a custom, pre-assembled layout is desired, please use the layout guide on page 3 to specify a layout code

SERIES
LLI-LCC4.4W

IP RATING

COLOR RGB

VOLTAGE - **24V** LENGTH

(enter length in inches, up to 384")

OVERALL LENGTH / CUT POINT GUIDE

Measurements listed below include extra 1" length required for IP68 silicone endcaps and power feed.

4.9"	8.9"	12.8"	16.7"	20.7"	24.6"	28.6"	32.5"	36.4"	40.4"	44.3"	48.2"
52.2"	56.1"	60.1"	64.0"	67.9"	71.9"	75.8"	79.7"	83.7"	87.6"	91.6"	95.5"
99.4"	103.4"	107.3"	111.2"	115.2"	119.1"	123.0"	127.0"	130.9"	134.9"	138.8"	142.7"
146.7"	150.6"	154.5"	158.5"	162.4"	166.4"	170.3"	174.2"	178.2"	182.1"	186.0"	190.0"
193.9"	197.9"	201.8"	205.7"	209.7"	213.6"	217.5"	221.5"	225.4"	229.3"	233.3"	237.2"
241.2"	245.1"	249.0"	253.0"	256.9"	260.8"	264.8"	268.7"	272.7"	276.6"	280.5"	284.5"
288.4"	292.3"	296.3"	300.2"	304.1"	308.1"	312.0"	316.0"	319.9"	323.8"	327.8"	331.7"
335.6"	339.6"	343.5"	347.5"	351.4"	355.3"	359.3"	363.2"	367.1"	371.1"	375.0"	379.0"
382.9"	386.8"										

LAYOUT GUIDE

Example ordering code with layout code:

LLI-LCC4.4W-68-RGB-24V-288IN, P48-L96-J3-L48-J3-L96-J3-L48

LED ORDER CODE LAYOU

LAYOUT CODE

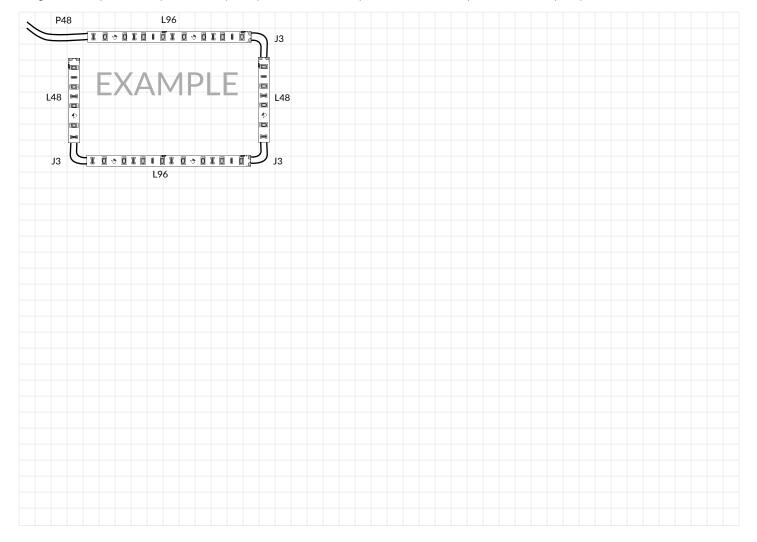
CODE LEGEND:

P - Power Feed Wire

L - LED Tapelight

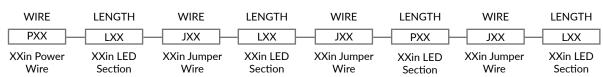
J - Jumper Wire for Interconnecting

The grid below is provided for you to sketch your layout, if desired. The layout code above corresponds to the example layout shown.



LAYOUT CODE BUILDER:

(Repeat "wire" and "length" codes as needed until entire layout is specified.)



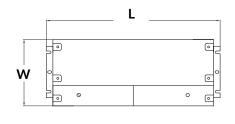
^{**} Customers must include a layout code with the LED order code if a custom, pre-assembled layout is desired**

POWER SUPPLY (SOLD SEPARATELY)

NON-DIMMABLE ELECTRONIC

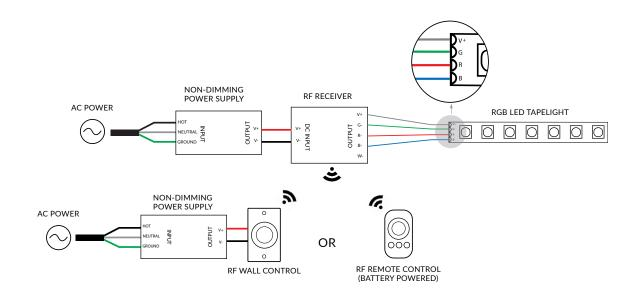


PART NUMBER	CAPACITY	ОИТРИТ	CLASS	LOCATION	L	W	Н
LLI-PS-NDE-030W-24V-KO	30W	24V	CLASS 2	WET	6.5"	3.5"	1.02"
LLI-PS-NDE-060W-24V-KO	60W	24V	CLASS 2	WET	7.4"	3.5"	1.2"
LLI-PS-NDE-096W-24V-KO	96W	24V	CLASS 2	WET	8.7"	3.7"	1.7"
LLI-PS-NDE-200W-24V-KO	200W	24V	CLASS 1	WET	10.3"	4.1"	1.8"
LLI-PS-NDE-300W-24V-KO	300W	24V	CLASS 1	WET	10.9"	4.3"	1.8"





EXAMPLE WIRING DIAGRAM - RF CONTROLLED

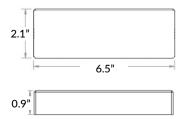


RF RECEIVER (SOLD SEPARATELY)

LLI-C-RCV-UR-RF-4CH

CONTROLLER COMPATIBILITY	Compatible with all RF LLI-C-CTRL controllers.
LED COMPATIBILITY	Static Color, Tunable White & RGB(W) LEDs
CHANNELS	4 Channel, 8 Amp
INPUT VOLTAGE	12V / 24V (power supply not included)
CAPACTIY	12V - 96W, 24V - 192W
FEATURES	Can be controlled by up to (8) controllers
	Can be syncronized with unlimited receivers up to 320ft away





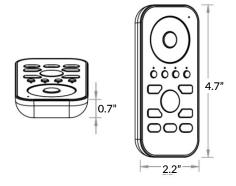
RF CONTROLLERS (SOLD SEPARATELY)

REMOTE CONTROLLER

LLI-C-CTRL-RGBW-HH

RECEIVER COMPATIBILITY	Compatible with Universal RF receivers
LED COMPATIBILITY	RGB(W) LEDs
INPUT VOLTAGE	Battery operated (3 AAA batteries not included)
FEATURES	Programmable up to 4 zones, 3 scenes Color adjustment Light intensity adjustment



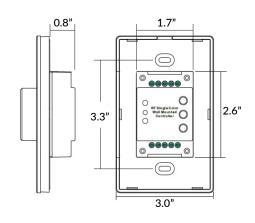


ROTARY WALL CONTROLLER

LLI-C-CTRL-RGB-RT

RECEIVER COMPATIBILITY	Compatible with Universal RF receivers
LED COMPATIBILITY	RGB LEDs
INPUT VOLTAGE	Battery operated (3V DC not included)
FEATURES	Control range ≥ 65ft
	Programmable single zone
	Color adjustment
	Light intensity adjustment



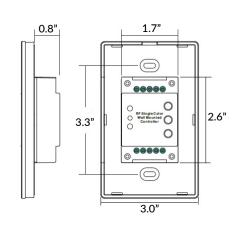


TOUCH PANEL WALL CONTROLLER

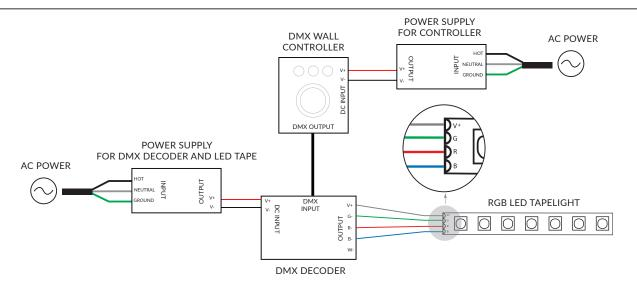
LLI-C-CTRL-RGBW-TP-WH

RECEIVER COMPATIBILITY	Compatible with Universal RF receivers
LED COMPATIBILITY	RGB(W) LEDs
INPUT VOLTAGE	12V DC power supply required (not included)
FEATURES	Control range ≥ 65ft
	Programmable up to 3 scenes
	4 color presets
	Color adjustment
	Light intensity adjustment





EXAMPLE WIRING DIAGRAM - DMX CONTROLLED



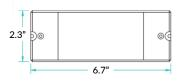
DMX DECODERS (SOLD SEPARATELY)

DMX512 DECODER

LLI-C-DEC-DMX512-8A

LOCATION RATING	Indoor only
FUNCTION	Static color, tunable white, RGB(W) LEDs
CHANNELS	4 channel output, 8 Amp maximum 512 addressable DMX channels
CARACITY	12V - 96W maximum
CAPACITY	24V - 192W maximum
COMPATIBILITY	Compatible with LLI-C-CTRL-DMX controllers





POWER

Power supply not included. 12V/24V non-dimming power supply required.



RDM DMX512 DECODER

LLI-C-DEC-DMX512-8A-RDM

OUTPUT	8A maximum, 4 channels
LOCATION RATING	Indoor only
FUNCTION	RDM communication and PWM dimming for static white, static color, tunable white, and RGB(W) LEDs
CHANNELS	4 channel output, 8 Amp maximum 512 addressable DMX channels
CAPACITY	12V - 96W maximum
CAPACITY	24V - 192W maximum
COMPATIBILITY	Compatible with LLI-C-CTRL-DMX controllers



FEATURES

Can be controlled by up to eight (8) controllers. Can be synchronized with twenty (20) decoders.

POWER

Power supply not included. 12V/24V non-dimming power supply required.



DMX WALL CONTROLLERS (SOLD SEPARATELY)

STAND ALONE DMX WALL CONTROLLER, GU2

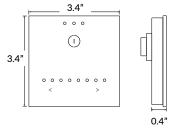
LLI-C-CTRL-DMX-STICK-GU2

INCLUDED IN PACKAGE	Controller, CD-ROM, USB cable, connector block, power supply
OS/COMPUTER REQUIREMENTS	Mac OSx 10.6 or higher / Windows XP or higher, USB 2.0 port
PROGRAM SOFTWARE	Easy Stand Alone, ESA2 (included)
CONNECTIONS	Power (2 pins), DMX (3 pins), Port (2 pins), Micro-USB Port
MOUNTING	Single or double gang wall box
IP RATING	IP20 - dry locations only



FEATURES

- Up to 24 dynamic or static scenes
- Wall mounted control panel with glass face, touch-sensitive buttons
- Programmable with included USB cable and software – no Ethernet or WiFi required



STAND ALONE DMX WALL CONTROLLER, DE3

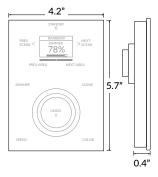
LLI-C-CTRL-DMX-STICK-DE3

INCLUDED IN PACKAGE	Controller, connector block, power supply
OS/COMPUTER REQUIREMENTS	Mac OSx 10.6 or higher / Windows XP or higher / iOS phone or tablet / Android phone or tablet
PROGRAM SOFTWARE	Easy Stand Alone, ESA2 (Mac/Windows) DMX Lightpad 3 App (iOS/Android) Easy Remote App (iOS/Android)
CONNECTIONS	Power/DMX - screw terminal and RJ45 compatible Memory - MicroSD slot Programming - MicroUSB port
POWER SUPPLY	6VDC power supply (included)
MEMORY	MicroSD card (not included)
MOUNTING	Single or double gang wall box
IP RATING	IP20 - dry locations only



FEATURES

- Multi-zone microSD memory
- Multi-room control with 500 scenes, 10 zones
- Integrated clock and calendar for scheduling events
- Touch-sensitive buttons
- USB and Ethernet connectivity for programming
- Windows/Mac software for programming dynamic effects
- iPhone/iPad/Android apps for remote control and program



WH White glass

DMX WALL CONTROLLERS (SOLD SEPARATELY)

STAND ALONE DMX WALL CONTROLLER, CW4



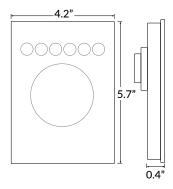
INCLUDED IN PACKAGE	Controller, connector block, power supply, mini-USB cable, ESA2 software, ESA Pro2 Software
OS/COMPUTER REQUIREMENTS	Mac OSx 10.6 or higher / Windows XP or higher
PROGRAM SOFTWARE	Easy Stand Alone, ESA2 (Mac/Windows)
CONNECTIONS	Power/DMX - screw terminal and RJ45 Programming - miniUSB port
POWER SUPPLY	Requires 5-10VDC 0.6A power supply (included)
MEMORY	Integrated flash memory
MOUNTING	Single or double gang wall box
IP RATING	IP20 - dry locations only





FEATURES

- Can be controlled directly from a computer, smartphone, or tablet
- Touch-sensitive buttons, glass face
- Up to 36 dynamic or static scenes
- 8 port triggers
- 1024 DMX channels control up to 340 RGB fixtures
- Windows/Mac software for programming dynamic effects
- Internal clock and calendar with sunrise/sunset triggering

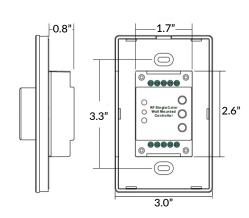


TOUCH PANEL DMX WALL CONTROLLER

LLI-C-CTRL-DMX-RGBW-TP

LED TAPE COMPATIBILITY	Compatible with 12-24V DC LED tapes
PROTOCOL	DMX512
ZONES	3 zones
INTERFACE	Glass touch control
WARRANTY	5 year limited





POWER

Power supply for controller not included. 12V DC power supply required.