

Project 21-12877-3 Date 6/25/2021 RGB/W | Saturated Color

Submitted By 16500, INC

Catalog Number SAF7 LED P1 RGBW3 MVOLT 20DEG CWL KM DMX BRT

Туре

IP68

Buy American

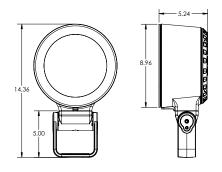
Notes



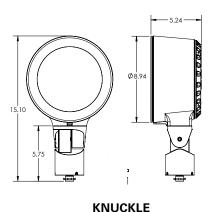


Specifications						
Weight:	15lbs					
EPA:	KM: .73					
	YM: .71					

DIMENSIONS



YOKE



SAF7 RGBW SPECIALTY ARCHITECTURAL **FLOOD**

MVOLT LED

HIGHLIGHTS


- Suitable for a variety of mounting applications including ground, wall, pole, stanchion
- Performance color mixing utilizing high output quad LED
- 3G vibration rating per ANSI C136.31
- DMX/RDM
- Taper-Lock technology provides full aiming integrity utilizing both a rugged knuckle and yoke design
- White color temperatures available in 30K and 40K
- 1,600lm
- IK10 option available
- Minimalist design that provides clean and intentional lines and
- Slightly convex watershed lens that evades water build up and staining $% \left(1\right) =\left(1\right) \left(1\right) \left($
- Industry leading flow through design achieve with separately sealed optical chamber and driver
- Quad chip technology, enabling optimal color mixing under each individual optic. Avoid striations and color separation when wall grazing/washing

LUMEN PACKAGES

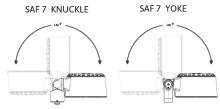
	10DEG	15DEG	20DEG	30DEG	40DEG	50DEG	70DEG
Delivered Lumens	1,639	1,564	1,554	1,533	1,508	1,497	1,451
Watts	45	45	45	45	45	45	45
LPW	36	35	35	34	34	33	32
Peak Candela	41,260	13,923	9,539	3,866	2,247	1,628	991
	15Vx60H	30Vx60H	60Vx15H	60Vx30H			
Delivered Lumens	1,600	1,544	1,497	1,475			
Watts	45	45	45	45			
LPW	36	34	33	33			
Peak Candela	4,002	2,207	4,150	2,098			

Note: Information based on RGBW4 @ P1

STANDARD DISTRIBUTION



AIMING DETAIL





Catalog Number
SAF7 LED P1 RGBW3 MVOLT 20DEG CWL KM DMX BRT

Notes

X BRT



SAF7 RGBW | 2

ORDERING INFORMATION

EXAMPLE: SAF7 LED P1 RGBW3 MVOLT 10DEG CWL KM CJB L1 DMX BL

SAF7											
Series*		Source*	Performance Packages*	LED Dynamic Range*	Voltage*	Distribution	×	Lens*		Moun	ting*
SAF7	Specialty Architectural	LED	P1	RGBW3 30K white (80CRI)	MVOLT	10DEG	10°	CWL	Clear Watershed	КМ	Knuckle
	Flood			RGBW4 40K white (80CRI)		15DEG	15°		Lens	YM	Yoke
						20DEG	20°	Note: C	WL lens IK07.		
						30DEG	30°	WRG op) use external otion		
						40DEG	40°	1			
						50DEG	50°				
						70DEG	70°				
						15VX60H	15° x 60°				
						30VX60H	30° x 60°				
						60VX15H	60° x 15°				
						60VX30H	60° x 30°				
				i i		i .		1		1	

Mounting A	ccessories	Options Int	ernal Accessory	Options		Control Input*	External		Finish*	
ADPMR ADPMS AMPC_/_ APAR APAS AWSC CAJB CJB CPM CPMSA CSM_ CWMA_E	Architectural Decorative Pole Mount Round Architectural Decorative Pole Mount Square	L1 L2 L3 IHL	Prismatic Lens Linear Spread Lens Softening Lens Honeycomb Louver ne Internal accessory	CSL_ Note: Co	10' – 50' of cord available in 5' increments ord length for Yoke	DMX	GS FGS WRG	Glare shield Full Glare Shield Wire Rock Guard	BL BRS BRT CF DBL DDB DNA NBS VET WH WHSZ CF RALTBD Note: RALT replace wit call out wh See the & for availab for availab for availab for availab for availab	Black Textured Bronze Smooth Bronze Textured Custom Finish Black Smooth Designer Bronze Natural Aluminum Natural Bronze Smooth Verde Textured White Textured White Smooth Zinc Undercoat (i.e.BLZ) Custom Finish RAL Paint Finishes BID for pricing only h applicable RAL en ready to order. LBROCHURE le options. It is ded that Hydrel niy use textured

^{*}Required Fields



Project 21-12877-3 Date 6/25/2021 RGB/W | Saturated Color Catalog Number SAF7 LED P1 RGBW3 MVOLT 20DEG CWL KM DMX BRT

Note:



SAF7 RGBW | 3

Туре

PERFORMANCE DATA

LUMEN OUTPUT - SAF7_RGBW

Lumen values are from photometric tests performed in accordance with IESNA LM-79-08. Data is considered to be representative of the configurations shown, within the tolerances allowed by Lighting Facts. Actual performance may differ as a result of end-user environment and application. Contact factory for performance data on any configurations not shown here.

Bufumus Bulana Gurum War		Distribution Type	Field	Angle	Beam	Angle		RGBW3			RGBW4	
Performance Package	System Watts	Distribution type	°Н	°V	°Н	°V	Max CD	Lumens	LPW	Max CD	Lumens	LPW
		10DEG	18	18	9	9	39,960	1,588	35	41,260	1,639	36
		15DEG	32	32	16	16	13,485	1,515	34	13,923	1,564	35
		20DEG	39	39	20	20	9,239	1,505	33	9,539	1,554	35
		30DEG	61	61	33	33	3,745	1,485	33	3,866	1,533	34
		40DEG	78	78	47	47	2,176	1,461	32	2,247	1,508	34
P1	45W	50DEG	90	90	56	56	1,577	1,450	32	1,628	1,497	33
		70DEG	111	111	77	77	960	1,406	31	991	1,451	32
		15Vx60H	95	34	66	16	3,876	1,549	34	4,002	1,600	36
		30Vx60H	98	61	66	33	2,137	1,496	33	2,207	1,544	34
		60Vx15H	33	93	16	65	4,019	1,450	32	4,150	1,497	33
		60Vx30H	62	100	34	68	2,032	1,429	32	2,098	1,475	33

CSA LISTING TEMPERATURE: -20°C though 40°C

ELECTRICAL LOAD

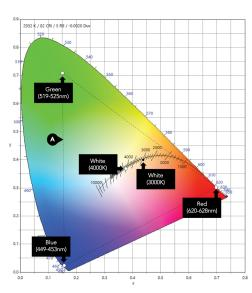
				Curre	nt (A)	
Light Engines	Drive Current (mA)	System Watts	120	208	240	277
RGBW P1 10+deg	500	45	0.38	0.22	0.19	0.17

LUMEN AMBIENT TEMPERATURE (LAT) MULTIPLIERS

Use these factors to determine relative lumen output for average ambient temperatures from 0-40°C (32-104°F)

Ambient	Ambient	Lumen Multiplier*
0°C	32°F	1.27
10°C	50°F	1.16
20°C	68°F	1.05
25°C	77°F	1.00
30°C	86°F	0.94
40°C	104°F	0.83

RGBW GAMUT AND RANGE



potential color range, specifically the dominant wavelength of each primary color.

• The Gamut of a luminaire determines the

 The Path determines the range of colors the user can select for the luminaire.

ARCHITAINMENT COLOR GPHD

- Gamut Triangular
- Path Full RGB gamut
- Handle Four Handles: Red, Green, Blue, White
- Data DMX512/RDM

The RGBW Range reaches the full range of saturated colors and subtle pastels to create bold transformational effects.

Optical Scaling Charts*					
Symmetric Distributions (10DEG - 70DEG)					
GS 0.96					
FGS	0.95				
IHL	0.76				
L1	0.95				
L2	0.95				
L3	0.97				
WRG	0.81				
*Wider distributions will have a lower scaling factor - see individual IES files for full details					

*Wider distributions will have a lower scaling factor - see individual IES files for full details						
Asymmetric Distributions (xxVXxxH)						
GS	0.93*					
FGS	0.85*					
IHL	0.35					
L1	0.88					
L2	0.86					
L3	0.95					
WRG	0.71					

Note: This table can be used to approximate the lumen values with different accessories. Please see IES files for exact lumen outputs.

A RGBW Range within triangle formed by RGB



Catalog Number SAF7 LED P1 RGBW3 MVOLT 20DEG CWL KM DMX BRT

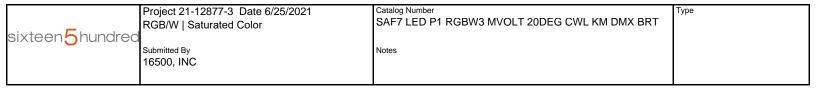
Туре



SAF7 RGBW | 4

SAF MOUNTING ACCESSORIES

	Part #
ADPMR/ADPMS Architectural Decorative Pole Mount Round or Square • Architectural opulent design for seamless pole integration and fixture aiming • Intended for 4" round and tapered poles or minimum 4" square poles • Mounting location on the top of each arm accepts one lighting fixture • Designed for SAF7 & SAF14 fixtures	Examples: ADPMR 78C BL See <u>spec sheet</u> for more options
 AMPC Architectural Mid Pole Clamp Clamp pole mount design for quick install and fixture aiming Intended for 4" or 6" round straight pole Mount one or two fixtures Mounting location mid pole Designed for SAF7 and SAF14 series with safety cable option 	Example: AMPC4/1 78C BL See <u>spec sheet</u> for more options
APAR/APAS Architectural Pole Arm Round or Square Intended for 4" round and tapered poles or minimum 4" square poles Mounting location on the top of each arm accepts one lighting fixture Designed for SAF7 & SAF14 fixtures	Example: APAS XLSC BRS See spec sheet for more options
AWSC Architectural Wall Splice Cover • Designed to be mounted over a recessed wall box or can be surface mounted for direct conduit entrance • Supplied with an integral splice access compartment for easy fixture connections • Designed for SAF7 & SAF14 fixtures	Example: AWSC 78C DNA See spec sheet for more options
CAJB Cylindrical Architectural Junction Box • Designed for architectural and landscape applications • Recommended for mounting on a rigid metallic conduit • For direct mounting of the SAF7 & SAF14 series light fixtures	Example: CAJB 34B XLSC DBL See spec sheet for more options
CJB Cylindrical Junction Box • Drilled and tapped to ¾" NPT specifications • For larger hole sizes , consult factory • Recommended to seal conduit to maintain dry components • Compatible with SAF7 & SAF14 Flood luminaries	Example: CJB 34S XLSC VET See spec sheet for more options

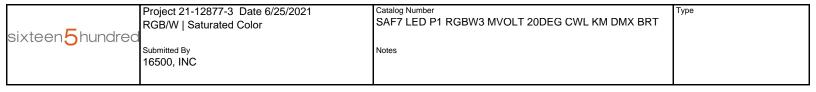




SAF7 RGBW | 5

SAF MOUNTING ACCESSORIES

	Part #
CPM Cylindrical Pedestal Mount • Suitable for architectural and landscape applications • Provided with front access cover for easy wiring and installation. • Compatible with SAF7 & SAF14 Flood luminaries	Example: CPM 78C BL See <u>spec sheet</u> for more options
CPMSA Cylindrical Pole Mount Splice Access Designed to mount atop of 4" round poles Provided with splice compartment Compatible with SAF7 & SAF14 Flood luminaries	Example: CPMSA 78C DBL See spec sheet for more options
CSM Cylindrical Stanchion Mount Available in heights from 12" to 48" in 6" increments Provided with front access cover for easy wiring and installation. Compatible with SAF7 & SAF14 Flood luminaries	Example: CSM12 XLSC BRT See spec sheet for more options
CWMA E/CWMA T Cylindrical Wall Mount Arm End or Top • Available in lengths from 12" to 48" in 6" increments • Supplied with splice cover for easy wiring and installation • End mounting only available with SAF7 • Compatible with SAF7 & SAF14 Flood luminaries	Example: CWMA30E 78C BL CWMA12T XLSC BRS See spec sheet for more options





SAF7 RGBW | 6

EXTERNAL ACCESSORIES

	Part #
WRG- Wire Rock Guard	Example: WRGSAF7 BL
FGS- Full Glare Shield	Example: FGSSAF7 DDB
GS- Glare Shield	Example: GSSAF7 BL



Project 21-12877-3 Date 6/25/2021 RGB/W | Saturated Color Submitted By 16500, INC Catalog Number SAF7 LED P1 RGBW3 MVOLT 20DEG CWL KM DMX BRT

Note

Type



SAF7 RGBW | 7

ACCESSORY OPTIONS

FRESCO CONTROL SYSTEM

	Model		Optio	ons	Finish	
resco Control System	7TSN 7" touchscreen with nLight port		х	DMX/RMD control	DBL	Black
				DWH	White	
					DNA	Natural Aluminum
	Fresco Control System		Fresco Control System 7TSN 7" touchscreen	Fresco Control System 7TSN 7" touchscreen X	Fresco Control System 7TSN 7" touchscreen X DMX/RMD control	Fresco Control System 7"SN 7" touchscreen with nLight port X DMX/RMD control DBL DWH

Refer to $\underline{\mbox{\sf FRESCO}}$ spec sheet for additional details and options.

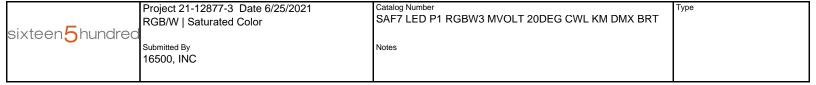


DMX / POWER INTEGRATOR

Model		ĺ
DPI4WHYD	DPI4WHYD - DMX/Power Integrator Box	

Refer to <u>DPI4W HYD</u> spec sheet for additional details.

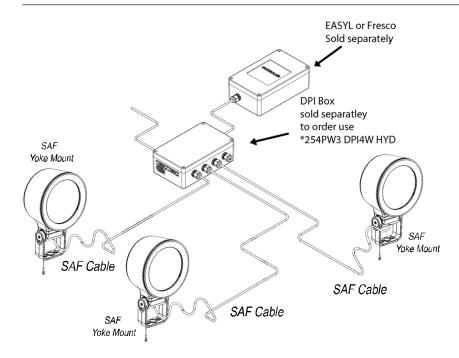






SAF7 RGBW | 8

WIRING AND LAYOUT DESIGN



Wiring Detail - DMX RGBW Fixture



FEATURES & SPECIFICATIONS

MATERIAL: Die cast copper-free aluminum (A360) housing & doors with separate optical and driver compartments to ensure thermal isolation of the electronic drivers and LED's.

VOLTAGE: MVOLT 120V-277V, 50/60Hz

DISTRIBUTION: Available in 10DEG, 15DEG, 20DEG, 30DEG, 40DEG, 50DEG, 70DEG, 15Vx60H, 30Vx60H, 60Vx15H and 60Vx30H.

LENS: Molded from heat strengthened borosilicate glass for superior clarity and strength.

MOUNTING: Adjustable knuckle is 1/2" NPT. Yoke mount is a 7/8" thru hole center and (2) 7/16" thru holes 2.2" on center. Aluminum knuckle, yoke, & stainless steel locking hardware with infinite aiming adjustment capabilities and a wide array of mounting accessories. The SAF series can withstand up to a 3G vibration load rating per ANSI/IEEE C136.31. Yoke mount luminaires are provided with 10' or 25' of 18-6 ST cord for power supply and control. Knuckle mount luminaries are provided with 18" leads (qty 3 #18 for power supply and qty 3 # 22 for control).

GLARE CONTROL: External glare control options include full glare shields and half glare shields.

FINISH: Exterior parts are protected by a zinc-infused durable TGIC thermoset powder coat finish that provides superior resistance to corrosion and weathering. A tightly controlled multi-stage process ensures a minimum 3 mils thickness for a finish that can withstand extreme climates without cracking or peeling.

ELECTRICAL: MVOLT (120-277) LED class 2 power supply. 45 watts max, L83 lifetime ≥ 100,000 hours at 25°C. Power factor > 90%, THD < 20%. 6KV surge protection meets a minimum Category C low operation per ANSI/IEEE C62.41.2.

FEATURES: Taper lock knuckle and yoke for infinite aiming and an unparalleled locking ability.

EXTERNAL ACCESSORY: Impact resistant rock guard.

BUY AMERICAN: Hydrel products are assembled in the USA. Our products meet the Buy America(n) government procurement requirements under FAR, DFARS, and DOT. Please refer to yww.acuitybrands.com/buy-america

LISTING: cCSAus, suitable for outdoor & wet location, IP68 rated.

WARRANTY: 5-year limited warranty. Complete warranty terms located at:

Consult factory for details

 $\begin{tabular}{ll} \textbf{NOTE}: Actual performance may differ as a result of end-user environment and application. All values are design or typical values, measured under laboratory conditions at 25 °C. Specifications subject to change without notice. \\ \end{tabular}$