_	RGB/W Saturated Color	Catalog Number 3G-4RPE RGBW L1000 H90 UNV DMX WT FL S-2'	Туре
		Notes	



3.5" RECESSED PERIMETER TUNABLE WHITE & RGBW

Narrow 3.5" aperture with one piece extruded aluminum housing Designed for continuous runs in 1' increments as standard 12" fully illuminated end filler option is field cuttable for odd lengths LED system with performance up to 147 lumens per watt Lens position available in flush, 1", 2" and 3" regressed options Asymmetric optics available

1% dimming standard with several integral driver options

ORDERING INFORMATION



CAT. NO	LED SOURCE		LUMEN OUTPUT		CRI		VOLTAGE
3G-4RPE	(2700K RGBW - INFINI	BLE WHITE -6500K) TE COLOR ¹ WHITE)	L250 - LOW OUTPUT L500 - MEDIUM OUTP L750 - HIGH OUTPUT L1000 - VERY HIGH OU LC CUSTOM OUTF *Specify custom lumen output (ie: LC600, LC650, LC700) Custom output cannot exceet Lumen outputs suitable for w	UT (500 LM/FT) (750 LM/FT) JTPUT (1000 LM/FT) ³ PUT (SPECIFY LM/FT) * as in 50Im increments d LC1000	S80 - 83+ (H90 - 93+ (UNV - 120/277V
DRIVER		FLANGE T	YPE	LENS POSITION		OPTIONS	
DALI - DALI (eldoLED, 100-1%) DMX - DMX (eldoLED, 100-0%) DHLT - LUTRON T SERIES (100-1%) (2 CHANNEL TUNABLE WHITE) "Grid moui		GCX - GRII (UNI *Grid ceiling mounting bu)	EF - END FILLER* EMC - EMERGENCY CIRCUIT ⁴ CP - CHICAGO PLENUM DASY - ASYMMETRIC OPTIC ¹	
RUN TYPE							
 S' (STRAIGHT RUN) L' X' (L-SHAPE) U' X' (U-SHAPE) R' X' (RECTANGLE/SQUARE) Continuous runs available in 1' increments Use end filler option for odd lengths 							
2 L250 (250LM/FT) not 3 L1000 (1000LM/FT) n	available in 2' and 3' lengt ot available for H90 (93+	hs. Specify LC400 CRI)	otion only. Not available with asymn) for 2' and 3' fixture lengths when purce only. Not available with RGBV	outputs lower than 500LM/FT are	required		3G - Tunable Wh 3GB - RGBW

4 EMC (emergency circuit) option available for tunable white LED source only. Not available with RGBW



(EI)

JUNE 14, 2021

		Catalog Number 3G-4RPE RGBW L1000 H90 UNV DMX WT FL S-2'	Туре
sixteen5hundred			
	Submitted By	Notes	
	16500, INC		

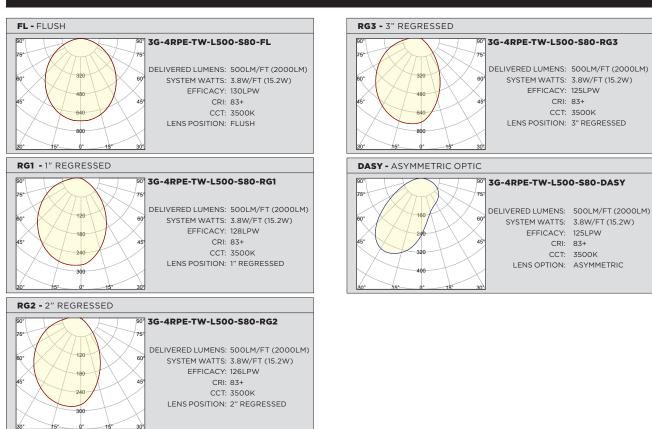


3.5" RECESSED PERIMETER TUNABLE WHITE & RGBW

PERFORMANCE CHART BASED ON 4' LENGTH WITH FLUSH LENS (TUNABLE WHITE AND 83+ CRI)

COLOR TEMP	DELIVERED LUMENS (LM/F)	SYSTEM WATTS (W/FT)	EFFICACY (LPW)
	250	1.9	126
2700K	500	3.8	121
2700K	750	5.8	119
	1000	8.0	118
	250	1.9	126
	500	3.8	121
3500K	750	5.8	119
	1000	8.0	118
	250	1.9	147
6700 <i>V</i>	500	3.8	145
6500K	750	5.8	138
	1000	8.0	132
EFFICACY (LPW)	CRI	Multiplier	
ADJUSTMENT FACTOR	93+	0.88	

PHOTOMETRY PERFORMANCE CHARTS BASED ON A 4' FIXTURE WITH MEDIUM LUMEN OUTPUT OPTION (L500)





_		Catalog Number 3G-4RPE RGBW L1000 H90 UNV DMX WT FL S-2'	Туре
sixteen5hundred			
	Submitted By 16500. INC	Notes	

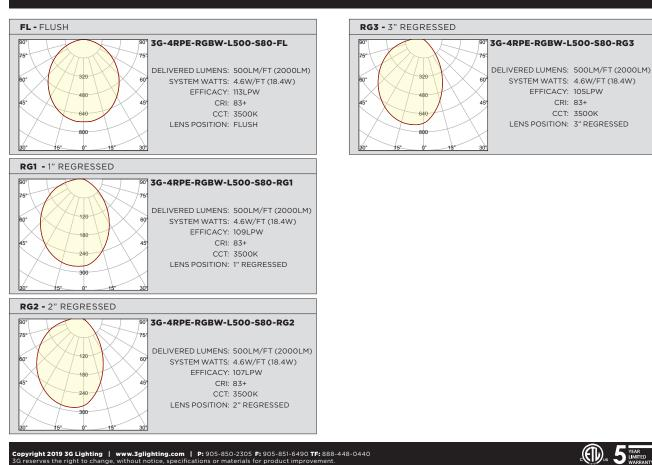


3.5" RECESSED PERIMETER TUNABLE WHITE & RGBW

PERFORMANCE CHART BASED ON 4' LENGTH (RGBW WITH 83+ CRI AND 3500K SOURCE)

COLOR TEMP	DELIVERED	SYSTEM	EFFICACY
	LUMENS (LM/F)	WATTS (W/FT)	(LPW)
	250	2.2	119
7500%	500	4.6	113
3500K	750	7.8	96
	1000	11.3	89
		INTENSITY	
	RGB	Min - Max (mcd)	
LUMINOUS INTENSITY	RED	355 - 805	
PER LED	GREEN	710 - 1400	
	BLUE	140 - 355	

PHOTOMETRY PERFORMANCE CHARTS BASED ON A 4' FIXTURE WITH MEDIUM LUMEN OUTPUT OPTION (L500)



RGB/W Saturated Color	Catalog Number 3G-4RPE RGBW L1000 H90 UNV DMX WT FL S-2'	Туре
	Notes	



3.5" RECESSED PERIMETER TUNABLE WHITE & RGBW

TECHNICAL

HOUSING

Extruded aluminum housing with narrow 3.5" aperture Individual units and continuous runs available in 1' increments 12" fully illuminated end filler option is field cuttable for odd lengths Trim flange with matte white powder coated finish and minimal 0.400" overlap Trimless model features a satin coat mudding flange for seamless ceiling 24-gauge LED reflector with high reflectance white powder coated finish Standard polyester powder coated matte white finish

OPTICS

Extruded, satin acrylic lens designed for optimal performance and glare control. Lens position available in flush, 1", 2" and 3" regressed options High performance asymmetric optics available

ELECTRICAL

Luminaires are pre-wired with factory installed quick connects and branch circuit wiring Multiple driver options available for tunable white LED system DMX driver option for RGBW system with RDM control and 100-0% dimming range All drivers are integral and easily accessible through luminaire aperture

LED SYSTEM FOR TUNABLE WHITE (TW)

Proprietary LED system with color consistency <3 SDCM 2700K-6500K CCT range Standard 83+CRI. Optional 93+CRI. (R9 value of 56 for 93+CRI) L90 >60,000 hours 5 Year Warranty

LED SYSTEM FOR RGBW

Proprietary LED system with color consistency <3 SDCM White LED available in 35K with 83+ CRI L80 >72,000 hours Red (335-805 mcd) Green (710-1400 mcd) Blue (140-355 mcd) 5 Year Warranty

MOUNTING

Housing suspended via 1/4" threaded rod or suspension cables (by others) Toolless installation with 3G's proprietary mounting system Internal, toolless joiner system (latch and hook) easily connects multiple sections together LED reflectors remain within each fixture section during installation with 3G's click and lock spring system Trim fixture designed for use in drywall, wood, and other architectural ceiling materials Trimless fixture designed for use in drywall, mud-in ceiling applications Flangeless fixture designed for use in wood ceilings Suitable for various grid ceiling applications (see mounting details) Fixture weight: +/- 3 lbs/ft

LISTING

ETL listed and tested to cUL standards. Suitable for dry and damp locations

WARRANTY

5 Year Warranty on LED and drivers Manufacturer 1 Year Warranty for defects in material and workmanship under normal use Ambient temperature at fixture should not exceed 25°C

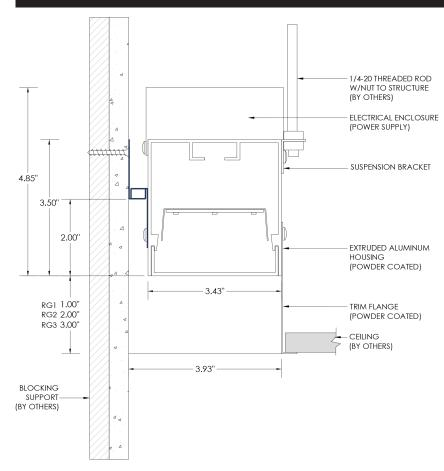


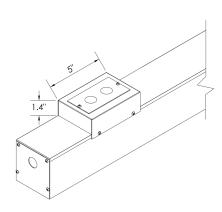
	RGB/W Saturated Color	Catalog Number 3G-4RPE RGBW L1000 H90 UNV DMX WT FL S-2'	Туре
-	Submitted By 16500, INC	Notes	



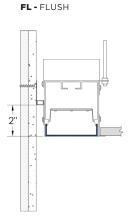
3.5" RECESSED PERIMETER TUNABLE WHITE & RGBW

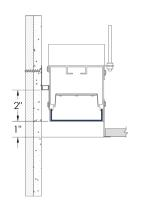
DRAWINGS AND DIMENSIONS





LENS POSITION





RG1 - 1" REGRESSED



LD

1

2"

2"

•





		Catalog Number 3G-4RPE RGBW L1000 H90 UNV DMX WT FL S-2'	Туре
	Submitted By 16500, INC	Notes	

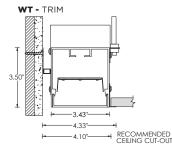
ING

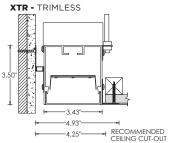
3G-4RPE

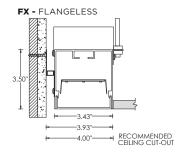
3.5" RECESSED PERIMETER TUNABLE WHITE & RGBW

HARD CEILING MOUNTING TYPES

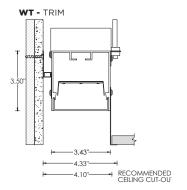
FLUSH

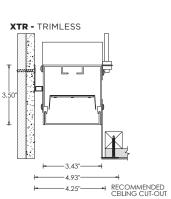


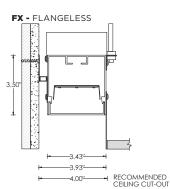




2" REGRESSED







Û

. .

Û

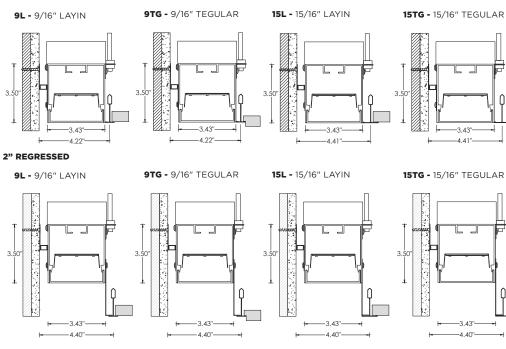
+

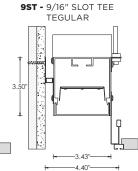
-

-

GRID CEILING MOUNTING TYPES

FLUSH





(T)

9ST - 9/16" SLOT TEE

TEGULAR

L

-3.43"

-4.22"-

+

п

Copyright 2019 3G Lighting | www.3glighting.com | P: 905-850-2305 F: 905-851-6490 TF: 888-448-0440 3G reserves the right to change, without notice, specifications or materials for product improvement.