

Submitted By 16500, INC

Catalog Number 3G-2PLI-DI RGBW L1000 L1000 H90 UNV DMX FL FL WH 60 2C S-4'


Notes

3G

3G-2PLI-DI

2" LINEAR PENDANT DIRECT/INDIRECT TUNABLE WHITE & RGBW

Narrow 2" aperture with one piece extruded aluminum housing Individual or continuous runs available in multiple run configurations Direct/Indirect distribution with multiple lumen output options LED system with performance up to 141 lumens per watt Extruded acrylic lens available in flush, 1" and 2" drop lens options Widespread and asymmetric optics available 1% dimming standard with several integral driver options







Туре

ORDERING INFORMATION

CAT. NO	LED SOURCE	LUMEN OUTPUT (DIRECT)	LUMEN OUTPUT (INDIRECT)	CRI
3G-2PLI-DI	TW - TUNABLE WHITE (2700K-6500K) RGBW - INFINITE COLOUR 1 (3500K WHITE)	L250 -LOW OUTPUT (250 LM/FT) ² L500 -MEDIUM OUTPUT (500 LM/FT) L750 -HIGH OUTPUT (750 LM/FT) L1000 - VERY HIGH OUTPUT (1000 LM/FT) ³ LCCUSTOM OUTPUT (SPECIFY LM/FT) [*] *Specify custom lumen outputs in 50 lm increments (ie: LC600, LC650, LC700) Custom output cannot exceed LC1000 Lumen outputs suitable for white LED source only	L250 -LOW OUTPUT (250 LM/FT) ² L500 -MEDIUM OUTPUT (500 LM/FT) L750 -HIGH OUTPUT (750 LM/FT) L1000 - VERY HIGH OUTPUT (1000 LM/FT) ³ LCCUSTOM OUTPUT (SPECIFY LM/FT) [*] *Specify custom lumen outputs in 50lm increments (ie: LC600, LC650, LC700) Custom output cannot exceed LC1000 Lumen outputs suitable for white LED source only	
VOLTAGE	DRIVER	LENS OPTION (DIRECT)	LENS OPTION (INDIRECT)	FINISH
UNV - 120-277V	DO1 - 0-10V (100-0.1%) DALI - DALI (eldoLED, 100-1%) DMX - DMX (eldoLED, 100-1%) DHLT - LUTRON T SERIES (1) (2 CHANNEL TUNABLE)	DD2 - 2" DROP LENS DASY - ASYMMETRIC OPTIC 1	FL -FLUSH WSO - WIDESPREAD OPTIC ¹ ASY - ASYMMETRIC OPTIC ^{1,3}	WH - WHITE SV - SILVER BK - BLACK All mounting canopies provided in white as standard
CABLE LENGTH	CIRCUITING	OPTIONS	LENGTH (FEET)	
60 - 60" 120 - 120"	1C -1 CIRCUIT 2C - 2 CIRCUIT	EMC - EMERGENCY CIRCUIT 4	S' (STRAIGHT RUN)* L'X' (L-SHAPE) U'X' (X' (U-SHAPE) R'X' (RECTANGLE/SQUA) T'X' (T-SHAPE) X'X' (X-SHAPE) CUS (CUSTOM LAYOUT - PROVIDI 'Individual units available from 2' to 8' Continuous runs available in 1' increments	E DRAWING)

- 1 RGBW LED source available with S80 (83 +CRI) and DMX driver option only. Not available with widespread, asymmetric, or EM options
- 2 L250 (250LM/FT) not available in 2' and 3' lengths. Specify LC400 for 2' and 3' fixture lengths when outputs lower than 500LM/FT are required
- 3 L1000 (1000LM/FT) not available for H90 (93+ CRI) or indirect asymmetric option
- 4 EMC (emergency circuit) options available for tunable white LED source only. Not available with RGBW

3G - Tunable White







Submitted By 16500, INC Catalog Number 3G-2PLI-DI RGBW L1000 L1000 H90 UNV DMX FL FL WH 60 2C S-4'

Туре

Notes

3G LIGHTING

ADJUSTMENT FACTOR

93+

0.88

3G-2PLI-DI2" LINEAR PENDANT
DIRECT/INDIRECT
TUNABLE WHITE & RGBW

PERFORMANCE CHART BASED ON 4' LENGTH WITH FLUSH LENS (TUNABLE WHITE AND 83+ CRI)

LENS OPTION DELIVERED LUME (LM/FT)		ENS .	SYSTEM WATTS (W/FT)			EFFICACY (LPW)			
DIRECT + INDIRECT	DIRECT	INDIRECT	TOTAL	DIRECT	INDIRECT	TOTAL	DIRECT	INDIRECT	TOTAL
	250	250	500	2.3	1.6	3.9	104	148	123
2700K	500	500	1000	4.6	3.5	8.1	100	143	118
2700K	750	750	1500	7.0	5.0	12.0	99	142	117
	1000	1000	2000	9.7	6.9	16.6	98	140	116
	250	250	500	2.3	1.6	3.9	111	159	131
3500K	500	500	1000	4.6	3.5	8.1	108	158	130
3500K	750	750	1500	7.0	5.0	12.0	105	152	124
	1000	1000	2000	9.7	6.9	16.6	102	146	120
	250	250	500	2.3	1.6	3.9	119	171	141
	500	500	1000	4.6	3.5	8.1	118	170	141
6500K	750	750	1500	7.0	5.0	12.1	113	163	134
	1000	1000	2000	9.7	6.9	16.6	107	153	126
EFFICACY (LPW)	CRI	Multiplier							



Submitted By 16500, INC Catalog Number 3G-2PLI-DI RGBW L1000 L1000 H90 UNV DMX FL FL WH 60 2C S-4'


Notes

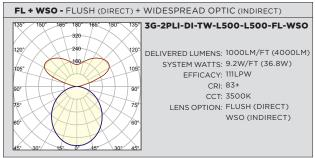
WH Type

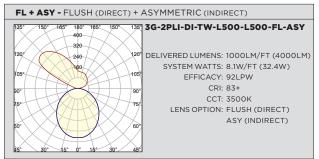
3G LIGHTING

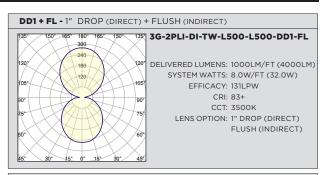
3G-2PLI-DI2" LINEAR PENDANT DIRECT/INDIRECT TUNABLE WHITE & RGBW

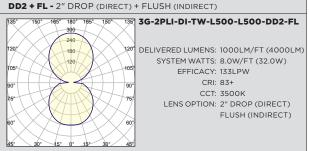
PHOTOMETRY BASED ON 4' LENGTH (83+ CRI AND 3500K SOURCE)
















Submitted By 16500, INC Catalog Number 3G-2PLI-DI RGBW L1000 L1000 H90 UNV DMX FL FL WH 60 2C S-4'

Туре

Notes

3G LIGHTING **3G-2PLI-DI**2" LINEAR PENDANT
DIRECT/INDIRECT
TUNABLE WHITE & RGBW

PERFORMANCE CHART BASED ON 4' LENGTH (RGBW WITH 83+ CRI AND 3500K SOURCE)

LENS OPTION	DELIVERED LUMENS (LM/FT)		SYSTEM WATTS (W/FT)			EFFICACY (LPW)			
DIRECT + INDIRECT	DIRECT	INDIRECT	TOTAL	DIRECT	INDIRECT	TOTAL	DIRECT	INDIRECT	TOTAL
	250	250	500	2.1	1.5	3.6	119	170	140
3500K	500	500	1000	4.3	3.0	7.4	117	168	138
3500K	750	750	1500	7.0	4.9	11.9	107	153	126
	1000	1000	2000	10.3	7.2	17.4	98	140	115

LUMINOUS INTENSITY	RGB	INTENSITY Min - Max (mcd)	
PER LED	RED	355 - 805	
	GREEN	710 - 1400	
	BLUE	140 - 355	



Submitted By 16500, INC Catalog Number 3G-2PLI-DI RGBW L1000 L1000 H90 UNV DMX FL FL WH 60 2C S-4'


Туре

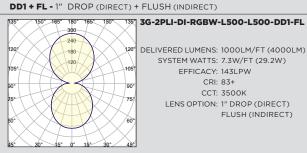
Notes

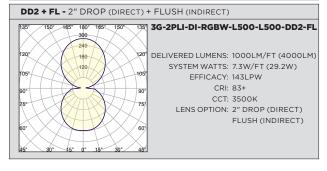
3G LIGHTING

3G-2PLI-DI2" LINEAR PENDANT DIRECT/INDIRECT TUNABLE WHITE & RGBW

PHOTOMETRY BASED ON 4' LENGTH (83+ CRI AND 3500K SOURCE)











Project 21-12877-3 Date 6/25/2021

RGB/W | Saturated Color

Catalog Number 60 2C S-4'

3G-2PLI-DI RGBW L1000 L1000 H90 UNV DMX FL FL WH

Туре

Notes

Submitted By 16500, INC



3G-2PLI-DI

2" LINEAR PENDANT DIRECT/INDIRECT TUNABLE WHITE & RGBW

TECHNICAL

HOUSING

Extruded aluminum housing with narrow 2" aperture

Machined aluminum end caps add 1/4" to each end of luminaire

Individual units and continuous runs available in 1' increments

24-gauge LED reflector with high reflectance white powder coated finish

Standard polyester powder coated matte white finish

Optional finishes available

OPTICS

Extruded, satin acrylic lens designed for optimal performance and glare control. Up to 8' continuous

Lens options include flush, 1" and 2" drops with illuminated end caps for all drop lenses

High performance widespread and asymmetric optics available

Widespread Optic peak intensity at 120° with optimal distance at 12" from ceiling

ELECTRICAL

Luminaires are pre-wired with factory installed quick connects and branch circuit wiring

Multiple driver options available for tunable white LED system

DMX driver option for RGBW system with RDM control and 100-0% dimming range

All drivers are integral and easily accessible through luminaire aperture

LED SYSTEM FOR TUNABLE WHITE (TW)

Proprietary LED system with color consistency <3 SDCM

2700K-6500K CCT range

Standard 83+CRI. Optional 93+CRI. (R9 value of 56 for 93+CRI)

L90 >60.000 hours

5 Year Warranty

LED SYSTEM FOR RGBW

Proprietary LED system with color consistency <3 SDCM

White LED available in 35K with 83+ CRI

L80 >72,000 hours

Red (335-805 mcd)

Green (710-1400 mcd)

Blue (140-355 mcd)

5 Year Warranty

MOUNTING

Toolless installation with 3G's proprietary mounting system

Internal, toolless joiner system (latch and hook) easily connects multiple sections together

LED reflectors remain within each fixture section during installation with 3G's click and lock spring system

Adjustable aircraft cable suspension with locking fasteners (60" length standard)

Standard, 18-gauge, 5 conductor single circuit power feed (clear braided finish)

All mounting canopies provided in white finish as standard

Suitable for various architectural ceilings (see mounting details)

Fixture weight: +/- 2.5 lb/ft

LISTING

ETL listed and tested to cUL standards. Suitable for dry and damp locations

5 Year Warranty on LED and drivers

Manufacturer 1 Year Warranty for defects in material and workmanship under normal use

Ambient temperature at fixture should not exceed 25°C






Catalog Number 3G-2PLI-DI RGBW L1000 L1000 H90 UNV DMX FL FL WH 60 2C S-4'

Notes

Submitted By 16500, INC

3G-2PLI-DI 2" LINEAR PENDANT DIRECT/INDIRECT TUNABLE WHITE & RGBW

DRAWINGS AND DIMENSIONS



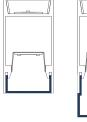
LENS OPTION

DIRECT LENS OPTION

INDIRECT LENS OPTION

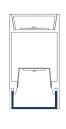
FL - FLUSH DD1 - 1" DROP DD2 - 2" DROP DASY - ASYMMETRIC

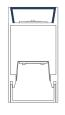


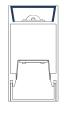


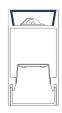












Туре

PATTERNS

Specify pattern shape and overall dimensions as shown below. Available in 1' increments only Patterns are connected with fully illuminated 12"x12" L, T, and X-shaped sections



L-SHAPE U-SHAPE		RECTANGLE/SQUARE	T-SHAPE	X-SHAPE	
Provide dimensions of AxB Example: L - 6'x8'	Provide dimensions of AxBxC Example: U - 8'x10'x6'	Provide dimensions of AxB Example: R - 10'x8'	Provide dimensions of AxB Example: T - 14'x6'	Provide dimensions of AxB Example: X - 14'x14'	



Submitted By 16500, INC

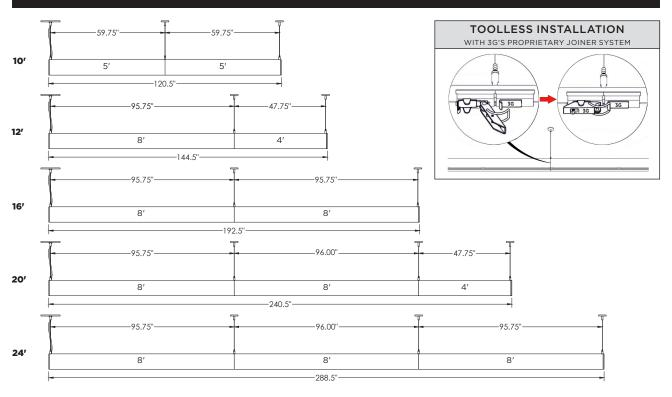
Catalog Number 3G-2PLI-DI RGBW L1000 L1000 H90 UNV DMX FL FL WH 60 2C S-4' Туре

Notes

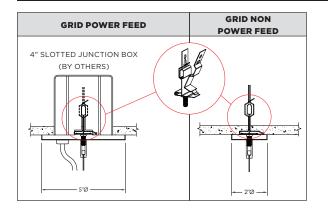
3G LIGHTING

3G-2PLI-DI2" LINEAR PENDANT DIRECT/INDIRECT TUNABLE WHITE & RGBW

TYPICAL SECTION MOUNTING (AVAILABLE IN 1' INCREMENTS AS STANDARD)



MOUNTING DETAILS



DRYWALL POWER FEED	DRYWALL NON POWER FEED
OCTAGON JUNCTION BOX (BY OTHERS)	
570	- zo -

